

Turbine Flow Meter

B16D Series FloClean Sanitary

DESCRIPTION

The FloClean Sanitary turbine flow meter was developed for use in the food, beverage and pharmaceutical industries. The 316L stainless steel construction provides a durable and cost efficient flow measurement system that offers excellent accuracy and repeatability.

The FloClean uses the most up-to-date polishing technology on all internal components and all materials comply with FDA requirements. FloClean B16D Series meters have removable thrust bearings for ease of cleaning and inspection, and meet the requirements of 3-A Sanitary Standard number 28-04 for use in clean-out-of-place (COP) and sanitize-out-of-place (SOP) applications and carry the 3-A Sanitary symbol.

The FloClean output signal is a sine-wave that is proportional to volumetric flow. With optional Blancett electronics, FloClean provides local flow rate and volume totalization and interfaces with most displays, PLCs and computers.

OPERATING PRINCIPLE

Fluid entering the meter first passes through an inlet flow straightener that reduces its turbulent flow pattern. Fluid then passes through the turbine, causing the turbine to rotate at a speed proportional to fluid velocity. As each turbine blade passes through the magnetic field generated by the meter's magnetic pickup, an AC voltage pulse is generated. These pulses provide an output frequency that is proportional to volumetric flow.

REPAIR KITS

Factory calibrated replacement kits are available for field or factory service. Both of the FloClean models are designed to allow for quick, easy disassembly and replacement of internal components. The repair kit contains two retaining rings, two rotor supports, one rotor assembly and a K-factor tag.

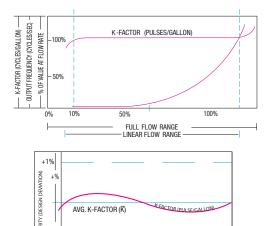


K-FACTOR

The K-factor represents the number of output pulses transmitted per gallon of fluid passing through the turbine meter. Each turbine has a unique K-factor. However, turbine meters are not functionally consistent throughout the full flow range of the meter.

There are several forms of friction inherent in turbine meters that slow down the rotational movement of the turbine rotor. These frictional forces include: magnetic drag, created by electromagnetic force of pickup transducers; mechanical drag, due to bearing friction; and viscous drag, produced by flowing fluid. See charts below.

As flow increases, the frictional forces are minimized and the free-wheeling motion of the turbine rotor becomes more linear (proportional to flow). The K-factor becomes relatively constant and linear throughout the balance of the linear flow range. This is approximately a 10:1 turndown ratio from the maximum flow rate down to the minimum flow rate.






STANDARD TURNDOWN APPROX 10:1

SPECIFICATIONS

Materials of Construction	Body and internal wetted parts	316L stainless steel			
	Bearings	Standard-nickle bindery tungsten carbide			
	Turbine	Nickel plated CD4MCU stainless steel			
	Shaft	Nickel bindery tungsten carbide			
Accuracy	±1.0% of reading				
Repeatability	±0.1%				
Calibration	Water (NIST traceable calibration)				
Pressure Rating	1,000 psi (Rating based on tri-clamp sanitary connection)				
Turbine Temperature	-150300° F (-100149° C)				
End Connections	Sanitary clamp end				
Mag Pickup	NEMA 6; –150300° F (–100149° C)				

DIMENSIONS



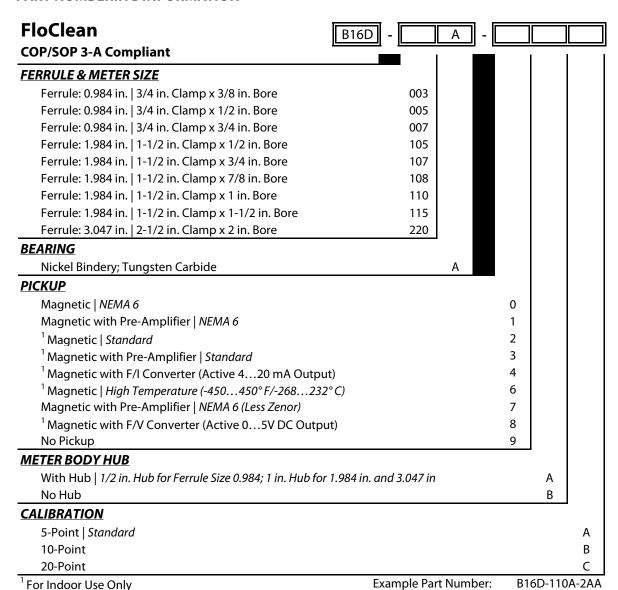


Part Number Code	Α	В	С	
003 005 007	3.00 in. (76.2 mm)	1.46 in. (37.1 mm)	0.984 in. (25.0 mm)	
105 107 108 110	4.00 in. (101.60 mm)	2.00 in. (50.80 mm)	1.984 in. (50.4 mm)	
115	6.25 in. (158.8 mm)	2.33 in. (59.2 mm)	1.984 in. (50.4 mm)	
220	6.50 in. (165.1 mm)	3.20 in. (81.3 mm)	3.047 in. (77.4 mm)	

SIZE CHART

Ferrule Size	Part Number Code	Flow Rate		K-Factor	Repair Kit
		gpm	lpm	Pulse/US Gal	Part Number
0.984 in. (25.0 mm)	003	0.603.00	2.2711.36	20,000	B16D-K03A
0.984 in. (25.0 mm)	005	0.757.50	2.8028.40	13,000	B16D-K05A
0.984 in. (25.0 mm)	007	2.0015.00	7.5056.80	2750	B16D-K07A
1.984 in. (50.4 mm)	105	0.757.50	2.8028.40	13,000	B16D-K05A
1.984 in. (50.4 mm)	107	2.0015.00	7.5056.80	2750	B16D-K07A
1.984 in. (50.4 mm)	108	3.0030.00	11.40113.50	2686	B16D-K08A
1.984 in. (50.4 mm)	110	5.0050.00	19.00190.00	870	B16D-K10A
1.984 in. (50.4 mm)	115	15.00180.00	56.80681.40	330	B16D-K15A
3.047 in. (77.4 mm)	220	40.00400.00	151.401515.20	52	B16D-K20A

PART NUMBERING INFORMATION





Control. Manage. Optimize.

Blancett is a registered trademark of Badger Meter, Inc. Other trademarks appearing in this document are the property of their respective entities. Due to continuous research, product improvements and enhancements, Badger Meter reserves the right to change product or system specifications without notice, except to the extent an outstanding contractual obligation exists. © 2017 Badger Meter, Inc. All rights reserved.

www.badgermeter.com

The Americas | Badger Meter | 4545 West Brown Deer Rd | PO Box 245036 | Milwaukee, WI 53224-9536 | 800-876-3837 | 414-355-0400 |
México | Badger Meter de las Americas, S.A. de C.V. | Pedro Luis Ogazón N°32 | Esq. Angelina N°24 | Colonia Guadalupe Inn | CP 01050 | México, DF | México | +52-55-5662-0882 |
Europe, Eastern Europe Branch Office (for Poland, Latvia, Lithuania, Estonia, Ukraine, Belarus) | Badger Meter Europe | ul. Korfantego 6 | 44-193 Knurów | Poland | +48-32-236-8787 |
Europe, Middle East and Africa | Badger Meter Europa GmbH | Nurtinger Str 76 | 72639 Neuffen | Germany | +49-7025-9208-0 |
Europe, Middle East Branch Office | Badger Meter Europe | PO Box 341442 | Dubai Silicon Oasis, Head Quarter Building, Wing C, Office #C209 | Dubai / UAE | +971-4-371 2503 |
Slovakia | Badger Meter Slovakia s.r.o. | Racianska 109/8 | 831 02 Bratislava, Slovakia | +421-2-44 63 83 01 |
Asia Pacific | Badger Meter | 80 Marine Parade Rd | 21-06 Parkway Parade | Singapore 449269 | +65-634464836 |
China | Badger Meter | 7-1202 | 99 Hangzhong Road | Minhang District | Shanghai | China 201101 | +86-21-5763 5412 |
Switzerland | Badger Meter Swiss AG | Mittelholzerstrasse 8 | 3006 Bern | Switzerland | +41-31-932 01 11 | Legacy Document